

## HOW TO APPLY – TRIMESTER EXCHANGE

 Attend a compulsory information session. You are fulfilling this requirement by attending this session!

### Phase 1: Attend an <u>initial exchange appointment</u> with Student Central

- o Confirm your eligibility for exchange with a Student Adviser.
- The Student Adviser will assess your course map to confirm that an exchange is possible within your degree
- O They can also assist you to determine what units within your degree are the most flexible to use on exchange and how to map out your course appropriately for your exchange

#### Phase 2: Research and choose your destination/host institution

- Once you know the types of units you can use for your exchange, you can research host institutions to figure out where is the most suitable option for you.
- O If you need assistance with this part of the process, reach out to the Deakin Abroad team!

### Phase 3: Have your Outgoing Study Plan (OSP) approved

- It is up to students to research units/courses at their intended host university.
- <u>Do not</u> leave this until the last minute as it can take up to 10 days for an assessment outcome (and there is no guarantee your unit/s will be approved!)
- Your OSP needs to be approved by a Student Adviser, but if you are having difficulties reviewing host institution websites and course lists, please contact the Deakin Abroad team.
- Submit your application on the Deakin Abroad portal by the relevant deadline.



# PHASE 1

## **INITIAL APPOINTMENT (with Student Central)**

- You will be provided with a course map to establish whether you have space in your degree for exchange.
- This will include how many electives/core/major units are available.
  - Electives can be 'Open' units that can be taken across Deakin and are not restricted to a faculty or course,
  - Or Faculty electives (e.g. Law electives), course-grouped list (e.g. List A/B electives, course specific electives).
- You will be notified of any specific units or study areas (based on your degree) that cannot be completed overseas.
- You will be given steps and resources for the unit assessment process.
- Student Central cannot advise you where you can go on exchange or assist with reviewing host institutions websites for unit/subject information. They can advise on your course and facilitate assessments. However, you must take responsibility for sourcing units.



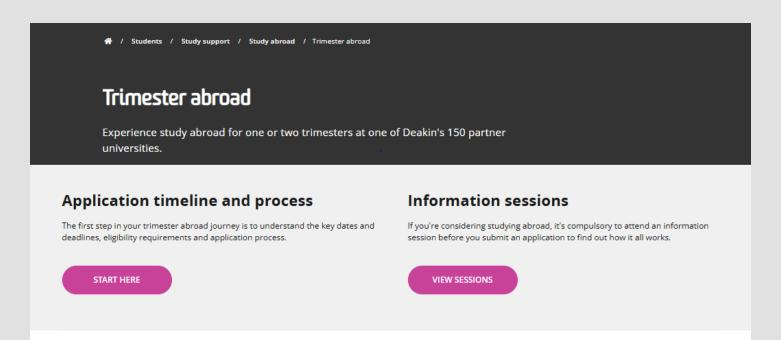
# PHASE 2

## **RESEARCH HOST INSTITUTION OPTIONS (Student-led)**

- Student reviews host institution options on the Deakin Abroad website.
- Student researches host institutions based on their course map, the types of units that are available for their exchange (as discussed in Phase 1), the specific study period they plan to go overseas, and any other interests for exchange.
- Students should **not** contact host universities directly at this stage. If
  you have questions about host institutions unit/subject availability
  during this stage, please contact Deakin Abroad for assistance
  reviewing host institutions websites and course lists.
- If you have questions about your Deakin University course map and unit availability for exchange, contact your Student Adviser at Student Central.



## HOW TO APPLY – ACCESS PROGRAMS DATABASE



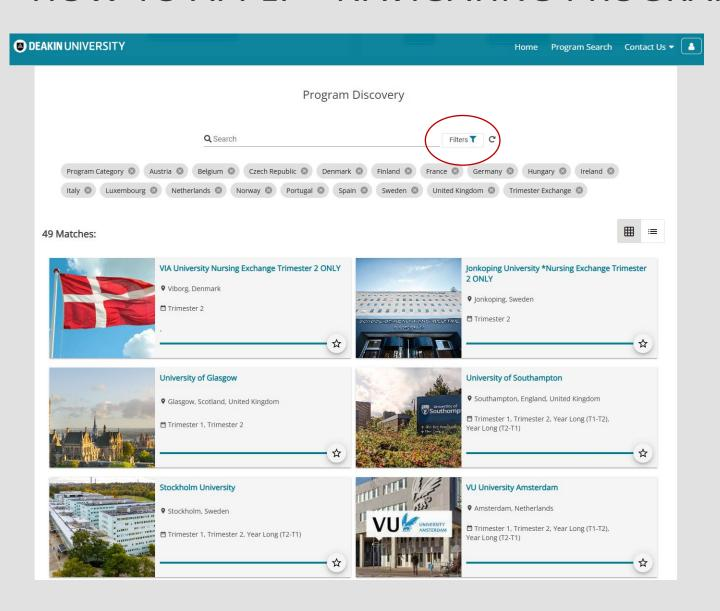
#### Where do you want to go?

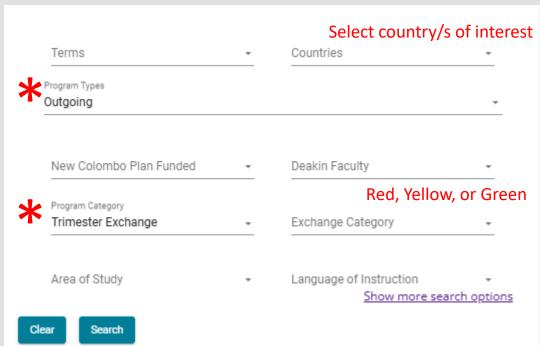


Select the region you are interested in to view the programs database

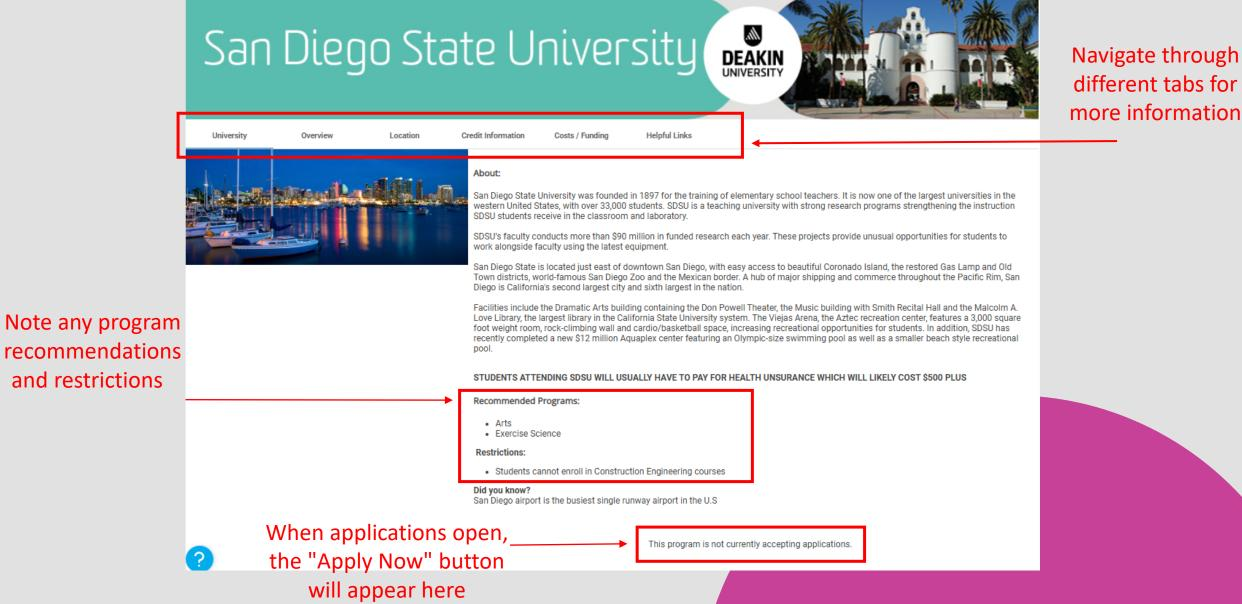
https://www.deakin.edu.au/students/study-support/study-abroad/trimester-abroad

## HOW TO APPLY – NAVIGATING PROGRAMS WEBSITE





## HOW TO APPLY - NAVIGATING PROGRAMS WEBSITE



## HOW TO APPLY – PREFERENCES

Host Universities are divided into 3 categories - Green, Yellow and Red.

First Preference Green – You only need to make one application, no second preference required

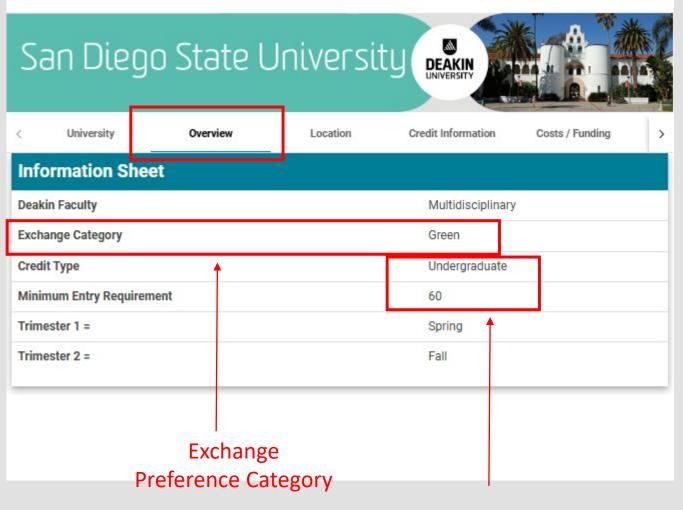
First Preference Yellow – You must submit two complete applications. Your second preference should be yellow or green

**First Preference Red** – You must submit two complete applications. Your second preference must be **yellow** or **green**.

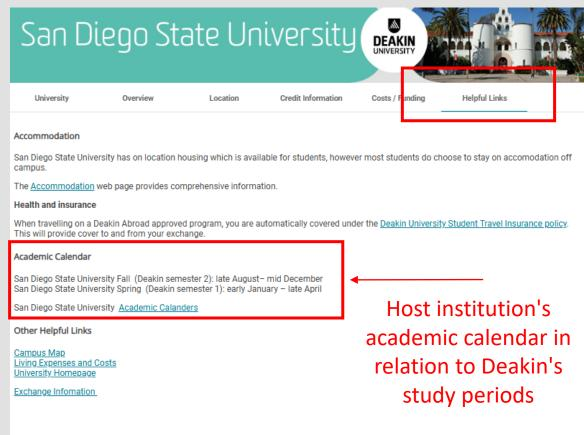
<u>Please note:</u> Students can submit a maximum of 2 exchange OSP/applications



## HOW TO APPLY - NAVIGATING PROGRAMS WEBSITE

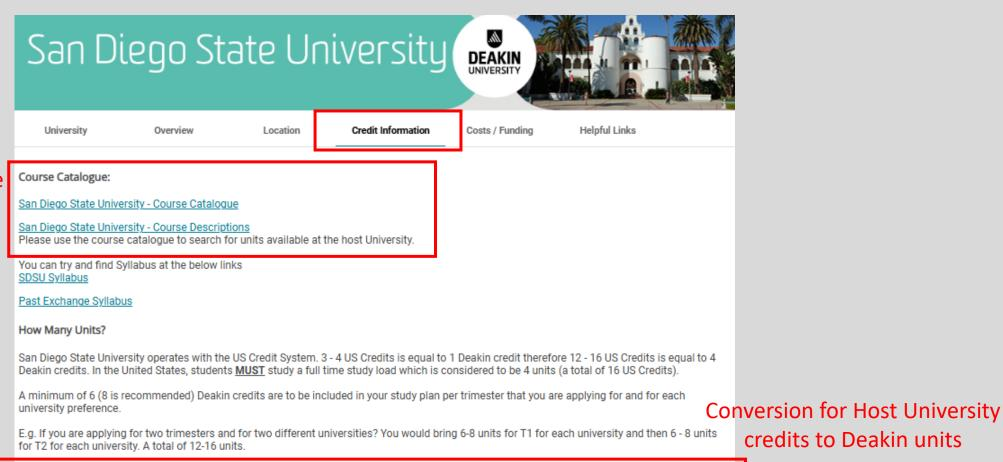


Entry requirement for the host institution & Level of study



# HOW TO APPLY – CREDIT / UNIT RESEARCH

Host University
Handbook/unit catalogue
information



 Semester
 Year

 Min. 4 Deakin Units
 Max. 5 Deakin Units

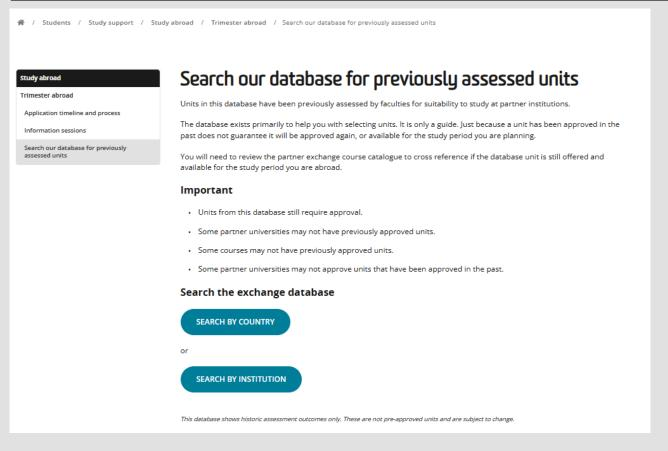
 12-16 Credits
 16-18 Credits

 24-32 Credits
 32-36 Credits

# HOW TO APPLY – CREDIT / UNIT RESEARCH

- Access the database for previously assessed units to see units that have been approved for students in the past.
- This is to be used as a guide only, to help students determine which institutions might be a good fit for their exchange.
- Even if a unit has been approved in the past, this does not guarantee it will be approved again in the future. All units must be assessed in relation to each individual student's plan.

https://www.deakin.edu.au/students/study-support/study-abroad/trimester-abroad/search-our-database-for-previously-assessed-units



#### ♠ Deakin / Education Abroad **Education abroad Search** The following units are equivalent to units offered at external institutions. This is not a comprehensive list of what could be studied at this university. For more information visit the Education Abroad web site or contact the Education Abroad team. To apply, download and fill in the application form. Courses from UNIVERSITY OF BRITISH COLUMBIA in Canada **External Unit** Deakin Unit Comments PSYC300A Abnormal Psychology HPS308 Psychopathology This unit is worth 1 Deakin credit KIN211 Human Motor Behaviour HSE204 Motor Learning and This unit is worth 1 Deakin credit KIN320 Exercise Testing and This unit is worth 1 Deakin credit HSE301 Exercise Prescription for Prescription COMM298 Introduction to Finance MAF101 Fundamentals of Finance This unit is worth 1 Deakin credit COMR473 Business Finance MAF101 Fundamentals of Finance This unit is worth 1 Deakin credit COMM362 Consumer Behaviour MMK266 Consumer Behaviour This unit is worth 1 Deakin credit KIN160 Leisure and Sport in This unit is worth 1 Deakin credit MMS201 Sport in Society CIVL420 Concrete Technology and SEV300 Reinforced Concrete and Each unit is worth 1 Deakin credit CIVL430 Design of Concrete Structures

# PHASE 3

## **OUTGOING STUDY PLAN (OSP)**

#### Path A

- Students seeking to study core or major units for their degree on exchange must have them
   matched with units/courses at the host institution they plan to attend.
- If you require matched assessments, you must submit 6-8 units that you wish to study at the host institution using information from the host institution's Handbook/course list.
- You will submit the Unit List Submission document (this will be provided to you by the Student Adviser in your initial appointment), which includes the specific units you want assessed and the unit guides/syllabus from the host institution.
- Must include the following information:
  - Overseas credit point weighting
  - Pre/co-requisite info (where applicable)
  - Unit learning outcomes
  - Assessment tasks
  - Reading list

- The Student Adviser will then review the document and pass it along to the relevant faculty contact for their assessment of the units to be matched
- As outcomes are received, they are added to your OSP by your student adviser. Where units are not approved, you will need to select and submit additional options for assessment.
- Once the OSP has 6 8 equivalent credit points, that can be interchanged to
  fit within your course plan (maintaining a full-time study load), the OSP can
  be digitally signed off and sent back to you by your student adviser.

Please note: Flexibility is essential for Trimester Exchange. If you only have 4 core/major units and no electives, an exchange may not be viable.

## HOW TO APPLY – UNIT LIST SUBMISSION DOCUMENT



### Exchange and Study Abroad – Unit List Submission

You will receive this document during your initial exchange appointment with Student Central

Student Name	Student ID	
Course	Host University	

Deakin Unit Code	Unit OS Unit Code and Title Code		Direct web link to host unit	Overseas credit weighing	Deakin credit point weighting	Assessor Outcome & Comment	
E.g. SEV200	E.g.: CE412 Design of Concrete Structures  AND  CE425 Geotechnical Studies	E.g.: T1/2024	Eg: www.abc123.com.au/ce412 Eg: www.abc123.com.au/ce425	3 US credits 3 US credits	2 Deakin CP		
E.g. Level 3 Elective	E.g.: ARE411 Architectural Engineering Design	E.g.: T2/2024	Eg: www.abc123.com.au/are411	7.5 ECTS	1 Deakin CP		

Student Adviser: Ensure you have attached a PDF unit outline or provided direct web links.

- North America 3-4 US credits equals 1 Deakin credit
- Europe 7.5 ECTS equals 1 Deakin CP
- UK 15 UK credits equals 1 Deakin CP (some UK institutions use ECTS)
- . Asia Varies as institutions may use one of the above options (this should be clear on the Deakin Abroad Partner Institution page via their Portal).

# PHASE 3

#### Continued...

### **OUTGOING STUDY PLAN (OSP)**

### Path B (fast-tracked)

- Students that have space for 3 4 *open electives* can proceed with the OSP without having to match units at this stage.
- A Conditional OSP will indicate that you have space for 3 4 open electives on exchange.
- BUT, you MUST still obtain an *approved* and *signed* **Conditional OSP** from student central to submit with your exchange application on the portal.
- It is important that the **total number of electives** available and the **level of study** is clearly indicated on the OSP by your Student Adviser. Example below:

Units available for exchange	Electives (including level)				

Specific unit selection for Conditional OSP's are completed later in the process.

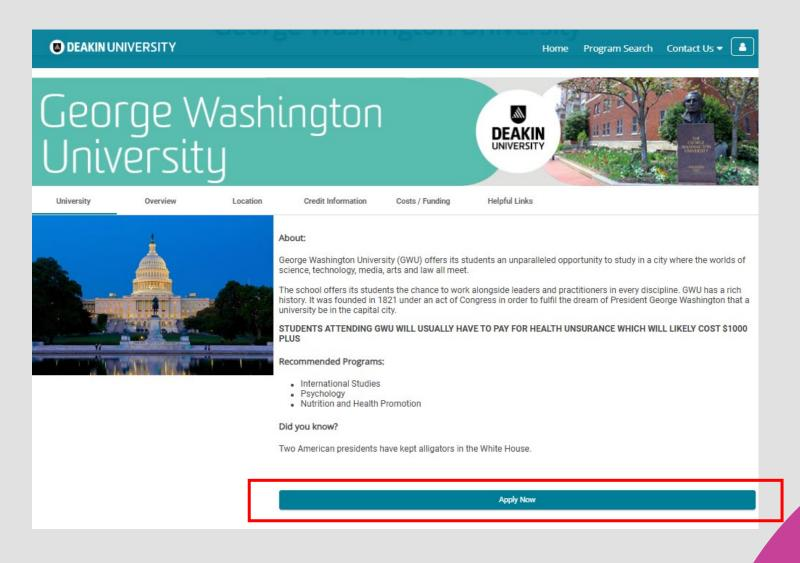


# HOW TO APPLY – OUTGOING STUDY PLAN (OSP)

Student	name					Dea	kin student ID		Course co	de			
Propose	d commencement	Length of study	U	Jnits available fo	or exchange		Electives (includin	ig level)	Core		Major		
Trime	ster 1	One trimester	Г										
Trime:	ster 2	Two trimesters	Г										
Year			T I										
			i										
Exchange	e host university							Exchange ho	st country				
Host uni	versity units						Deakin units						
Unit cod		la .			CP weighting		Unit code	Unit title			CP weighting	Approved	
Onit cou	e Onit tit	ie			CP Weighting	_	Onit code	Onit title			CF Weighting	Approved	
													_
													_
													•
													-
													•
	11					T							•
													•
						T							-
		t units (adding up to ombined degree stud		· ·				r partner university					
Name			Signature	MON ROLL			Name		Signatu	re m			
Student'	's declaration												
l agree th Student ( I underst completi I underst	nat the units approve Central and the Deak and that the eligibili on purposes but Dea and that is my respo	kin Abroad Office to a ty of students for me akin University makes nsibility to research t	arrange this. mbership of e s no represent	external professio tation that these	onal accrediting will meet requi niversity, and ha	bod irem ave o	ies is subject to mee ents of external prof checked that the unit	ting the requiremen essional accrediting :s:		ents may r	meet requirements	for course	
	ffered in the correct ffered over one stud	study period intake; y period (not over a y	/ear);						he Exchange Database) Have b the unit/s is still offered and				
are no	ot restricted and that	are available to inco	ming Exchang	e students		Ιlυ	inderstand that I nee	d to be enrolled in a	a Full-Time load at Deakin and	at the ho	st institution.		
Applican	t's signature						Date						
antia (taisaan	tity CRICOS Provider Code: 00												Page 2

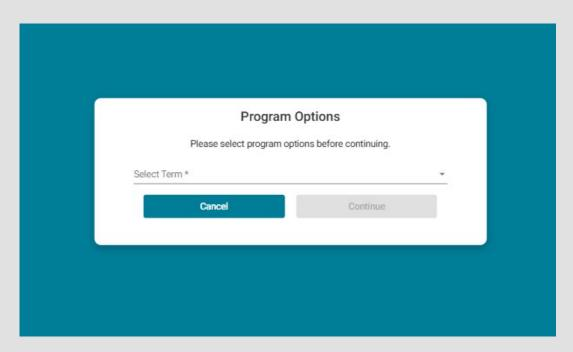
Please note: Your Student
Adviser will complete the OSP
with the unit
outcomes/approvals or as an
approved Conditional OSP.
This must be signed by
Student Central and students,
before submitting with on the
Application Portal.

## HOW TO APPLY - STARTING YOUR APPLICATION



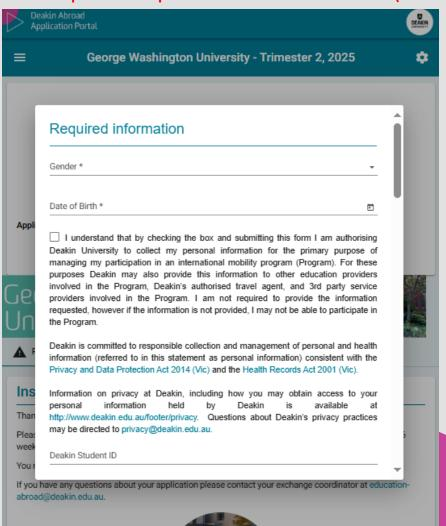
1. Click apply now button on program database page

## HOW TO APPLY – SET UP YOUR PROFILE

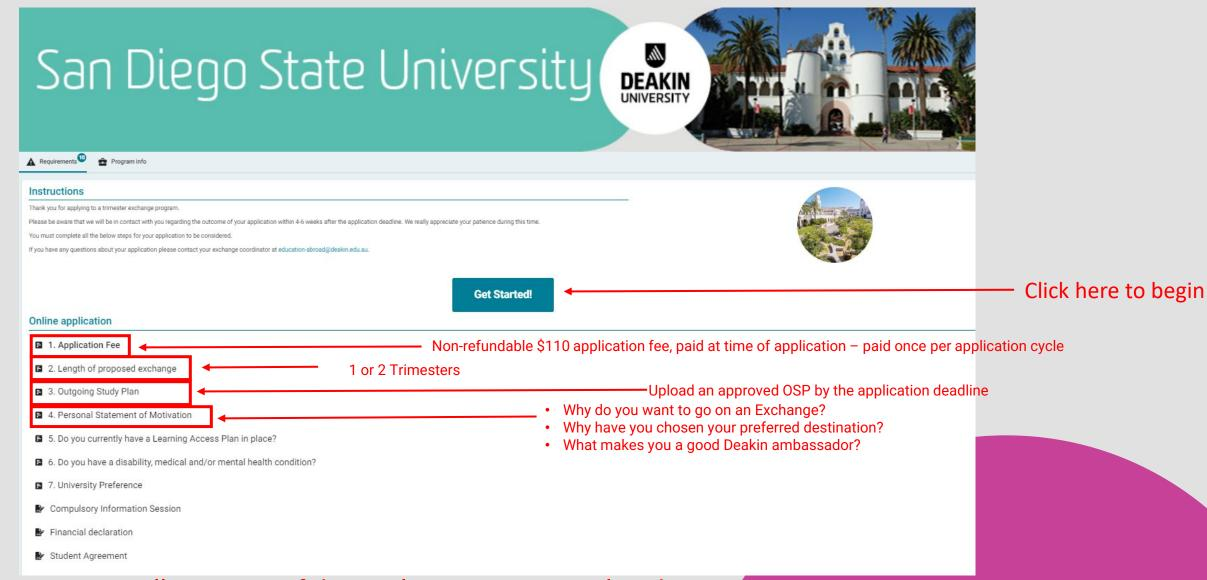


2. Choose Trimester program (E.g. Trimester 1, 2026)

### 3. Complete Required Information form (ALL sections)



# HOW TO APPLY – COMPLETING APPLICATION QUESTIONNAIRE



\*\*Ensure all sections of the application are completed Contact Deakin Abroad if you have any questions.

## HOW TO APPLY – TOP TIPS

#### Book your initial exchange appointment with Student Central to get started!

• Exchange appointments with Student Central are only available at certain times throughout the process, ensure you review the relevant dates on our website before booking an appointment.

Exchange ap	plication timeline fo	or Trimeste	er 1 2026	
February – June 2025	31 March – 13 June 2025	15 April 2025	15 July 2025	Mid July – October 2025
Attend a compulsory <u>Deakin Abroad</u> <u>information session</u>	Book an <u>initial exchange</u> <u>appointment</u> with a student adviser to discuss your eligibility and outgoing study plan.	Deakin Abroad application portal opens.	Deakin Abroad application portal closes.	Assessment of applications.

- Discuss with a Student Adviser how a Trimester Exchange will work in your degree.
- We recommend students, where possible, use electives on exchange for the most flexible experience in terms of unit selection and host university option.
- When you attend the initial exchange appointment with Student Central, you will be allocated a Student Adviser. You will remain in contact with them throughout the process.
- Contact Deakin Abroad if you are struggling with the application process so that we can assist: education-abroad@deakin.edu.au



Burwood campus
Building B, Room 2.26
Student drop-in times
Tues to Thurs, 10am to 4pm

Geelong Waurn Ponds campus Building JB, Room JB2.301 Monday & Thursday

Geelong Waterfront campus
John Hay Building, Room D2.136
Tuesday 9am-3pm

www.deakin.edu.au/abroad
education-abroad@deakin.edu.au



Deakin Abroad



@deakin\_abroad



Deakin Abroad

#DeakinAbroad

